

A Rising Star in
Airline & Travel IT
Solutions

2024 December Results Presentation



Hitit At a Glance



The **2**nd **largest** PSS provider in Europe and Africa, **3**rd **largest** in the world*



One integrated solution for all airline types and sizes, covering the entire business cycle



Industry leader in new-gen IATA ARM / NDC technology standards



Cloud-based and Alsupported, modern and flexible technology infrastructure





Crane Partner Community

We meet the needs of Partners of various business models all over the world





Hitit empowers aviation all around the globe

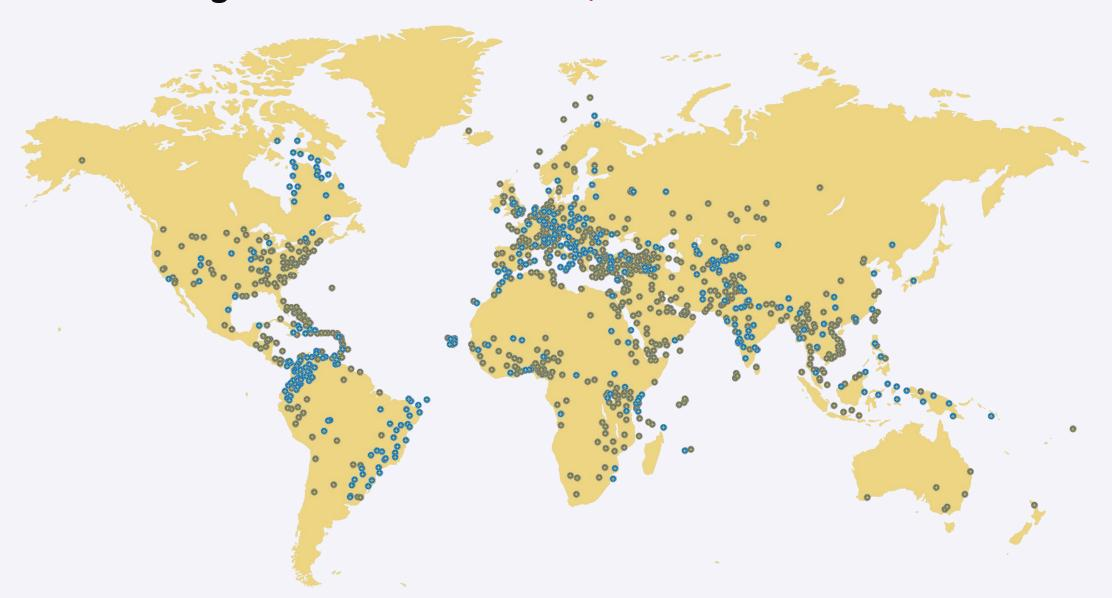
Visualization of Hitit Partner aircraft movements within a 24-hour period based on FlightRadar 24 data





Hitit empowers aviation all around the globe

Visualization of destinations served by Hitit Partners based on live airport data within Crane systems





Hitit by **Numbers**

34,2M USD

2024 Sales Revenues + 34% over 2023

40%

EBITDA Margin inline with 2023

+61%

Passenger volumes over 2023



6 Continents 50 Countries





Hitit by Numbers

850+

Airports served through Crane DCS in 160 countries

102

Countries with border and customs systems integrated with Hitit

\$8.5 billion

Sales volume generated by Hitit Partners in 2024



85+

Integrations with different banks and alternative payment systems



Financial and Other Important Developments

Innovative Technology Investments

In line with the projects being carried out within the Technopolis regulations, 15.4 million dollars for R&D along with 4.5 million dollars for license, hardware, and fixtures were invested as of 2024.

The effects of these investments, which reduce our costs and increase our revenues, are being realized as they are accomplished.

Passenger Service System (PSS) Global Leader in Startup Airlines


According to the data published by the London-based independent market research company Travel Technology Research (T2RL), Hitit is the top choice of PSS provider among startup airlines in 2024, as well as the fastest-growing provider in the industry overall.



Strong Cash Position

Cash and cash equivalents at the end of 2024 is \$12.7 million. The cash amount excluding lease liabilities and bank loans for the same period is \$7.3 million dollars.







As of the end of the 2024, sales revenues increased by 34% compared to the same period of the previous year and reached \$34.2 million.

As of the end of the 2024, the number of passengers, which is the basis of SaaS revenues increased by 61% compared to the same period of the previous year.

Both new acquisitions and increase within the business volumes of existing partners have effect in this overall increase.

At the end of the 2024, revenue exceeded the same period for 2023.

Financial Evolution
(Reporting in USD Functional Currency)

As of the end of the 2024, the EBITDA amount was 13.7m USD and the EBITDA margin was realized as 40%.

Sales were realized 78% in foreign currency, 22% in TL, with the international / domestic breakdown being 65% and 35%, respectively.

Partner Developments

A total of 16 implementation projects were completed in 2024 among existing and new Partners, with another additional 11 implementation projects ongoing as of the end of the year.

As of the end of 2024 we serve 72 Partners in 50 countries on 6 continents.



Forward-Looking Evaluations

In addition to the product and service production, sales and marketing activities carried in line with its growth strategy, the company continues its investments to achieve its goals.

Within this framework, as of the end of 2025, on a USD basis;









is expected. The company meticulously monitors the developments regarding the projections announced above. Where necessary, The company will publish updates on such developments.





Financial Summary

Functional currency is USD since 01.01.2020.

2023-12M 2024-12M



\$7.3 mn net cash position as of December 31, 2024

^(*) Based on cost of sales except amortization.



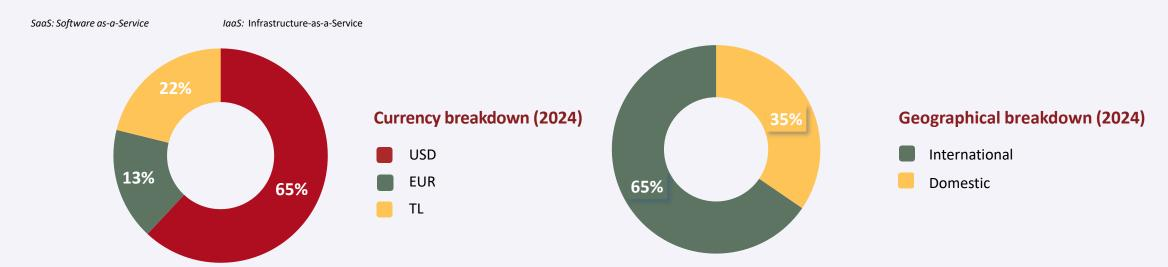
Financial Summary

Approximately 78% of sales are in foreign currency (USD or EUR)

SaaS Share (%)

PSS	ADS	Other
86%	5%	9%

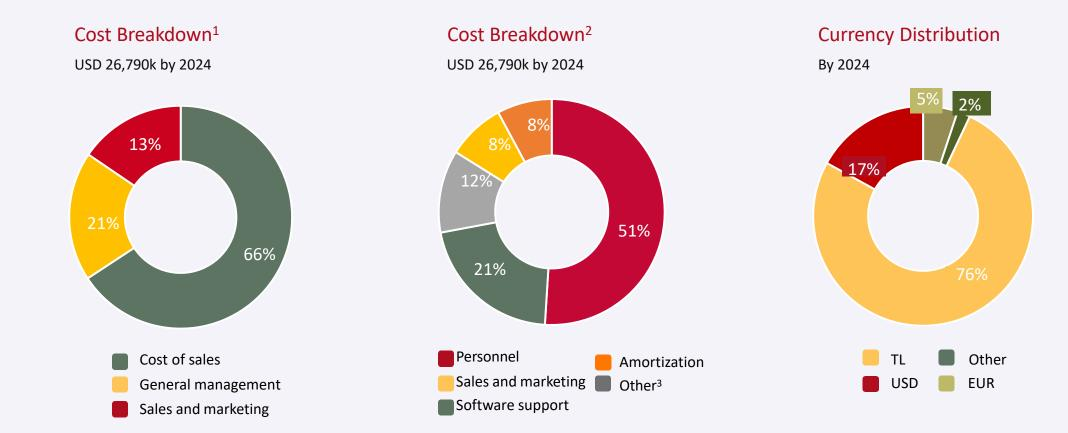
	2023-12M		2024-12M	
Revenue Breakdown(USD)	USD	%	USD	%
SaaS	15,893	63%	22,001	64%
Software Development and Maintenance	6,386	25%	8,409	25%
laaS ve Projects	3,367	12%	3,828	11%
Total	25,646	100%	34,238	100%





Financial Summary

Approximately 76% of costs are in TL



- (1) Cost breakdown including amortization expenses
- (2) Personnel expense includes amortization expense resulting from capitalization of personnel expense
- (3) Consists of consultancy, rent and office expenses



Key Developments

Noteworthy Partner and Strategic Developments in 2024



16 implementation projects, with Ajet among them, have been completed across North / South America, Europe, Africa, Middle East and Asia in 2024, and have gone live to start generating additional recurring revenues.



Al Developments in Travel and Airline Applications

Hitit's Al projects have been accelerated through new hires and infrastructure investments in 2024. Real-time pricing and personalized offer capabilities have gone live, with additional Al projects in operational and other areas under development.

Management Systems (OOMS) based on the latest NDC v21.3

standards. Several PoC projects targeting 2025 are underway.

Agency Distribution System (ADS) Developments

New capabilities in line with OOMS, corporate travel functionality and "non-air" (hotel / transfer / car rental etc.) integrations have been developed. On the content distribution front Turkish Airlines has gone live, and new agreements have been signed including APG Network that covers 170 airlines in 200 countries.

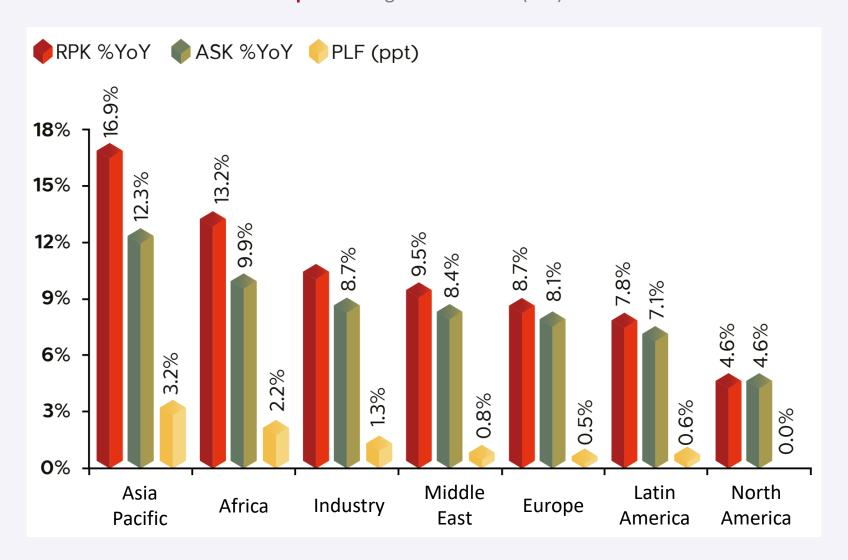
28 February 2025: As announced through the KAP platform, Pegasus Airlines has also signed an ADS content distribution agreement.





Industrial KPIs

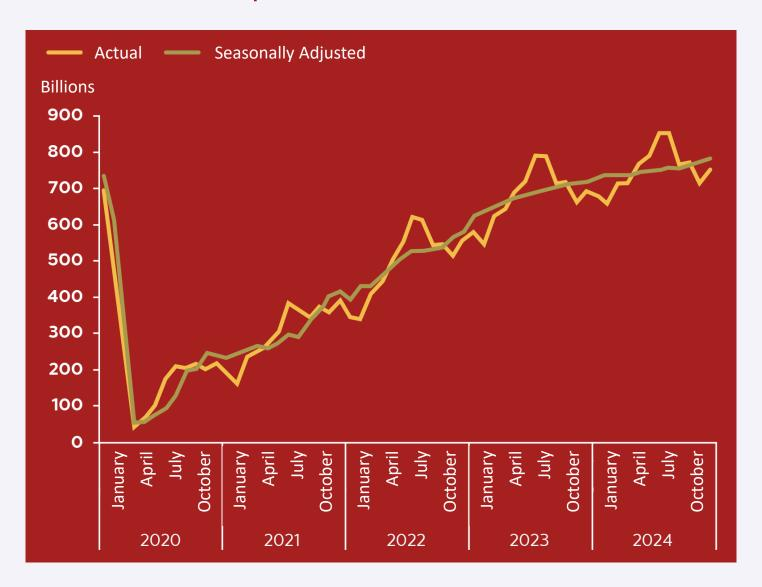
Revenue Passenger Kilometers (RPK), Available Seat Kilometers (ASK) and Passenger Load Factor (PLF) Evolution Trends





Industrial KPIs

Revenue Passenger Kilometers (RPK) 5 Year Evolution Trend





Balance Sheet

		32.12.2024
Cash and cash equivalents	7,420	8,552
Financial assets	8,386	3,698
Trade receivables	6,263	9,584
Prepaid expenses	2,063	3,047
Other current assets	1,062	771
Total current assets	25,194	25,652
Property, plant and equipment	5,158	4,053
Intangible assets	25,807	40,520
Financial assets	-	500
Deferred tax assets	293	667
Prepaid expenses	2,248	2,699
Other non-current assets	61	60
Total non-current assets	33,567	48,499
Total assets	58,761	74,151
Trade payables	2,412	2,619
Bank loans	-	4,542
Lease liabilities	-	197
Current tax liabilities	174	268
Deferred income	942	1,199
Other current liabilities	1,636	2,005
Total current liabilities	5,164	10,830
Lease liabilities	-	673
Deferred income	2,379	2,876
Provision for employment termination benefits	359	396
Total non-current liabilities	2,738	3,945
Share capital	18,812	23,908
Share premium on capital stock	19,368	14,272
Legal reserves	693	1,100
Actuarial loss on defined retirement benefit plans, net of taxes	(113)	(87)
Currency translation difference	(234)	(234)
Profit for the year	5,934	8,491
Retained earnings	6,399	11,926
Total equity	50,859	59,376
Total liabilities and equity	58,761	74,151



Income Statement

Income Statement (USD '000)	1 January- 31 December 2023	1 January- 31 December 2024
Net sales	25,646	34,238
COGS (-)	(13,180)	(17,719)
Gross profit before D&A	15,508	20,692
Depreciation and amortization	3,042	4,173
Gross profit after D&A	12,466	16,519
Gross profit margin	49%	48%
Marketing and sales expense(-)	(3,201)	(3,531)
General administrative expense(-)	(3,787)	(5,540)
Other operating income	2,515	1,343
Other operating expense(-)	(2,100)	(1,268)
Operating profit	5,893	7,522
Income from financial investment activities	3,459	1,940
Finance expense (-)	(2,234)	(971)
Finance income	127	208
Profit before tax	7,246	8,700
Income tax expense	(1,312)	(209)
Net Profit	5,934	8,491
Depreciation and amortization	(4,241)	(6,298)
EBITDA	10,143	13,716
EBITDA Margin	40%	40%



Our Value Creation Model



OUR OPERATIONS

- R&D in the areas of PSS
 - Hosting Services
 - Consulting
- Social projects within the scope of CSR and based on sustainability



OUR OUTPUTS

- Software operations in 72 airlines across 50 countries on 6 continents and over 850 airports
 - Over 250 billion sales inquiries
- Integrated with more than 85 payment systems, with a sales volume of approximately \$8.5 billion
 - Access to over 30,000 sales agents
- 50% of the Board of Directors, 50% of the executive team, and 38% of all employees are women
 - 7.2% Turnover Rate
 - 86% Employee Happiness Rate
- Our employees work from 30 different cities within Türkiye and 24 different countries worldwide.
- Providing sustainable table tennis opportunities to over 160,000 students



CREATED VALUE

- The second largest PSS company in Africa and Europe, and the third largest in the world
- Creating value for our country
- Becoming the world leader in air retail technology
- Creating happy and productive employees as one of the rare companies continuing flexible working models
- Holding the title of "Türkiye's Happiest Software Company"
 - Membership in the BIST Sustainability Index
 - Membership in the BIST Participation Index
- Managing Türkiye's first and only sustainable table tennis project



OUR CAPITALS

- Intellectual Capital
- Human Capital
- Social Capital
- Natural Capital





Corporate Social Responsibility Projects

We integrate sustainability into our production, business processes, and social projects. By incorporating ESG strategies into our company evaluations, we embrace a sustainability approach that is committed to society, the environment, and ethical principles.





Gender Equality

Steps to strengthen equal opportunities in our industry through our employment policies and collaborations with NGOs.



Climate & Energy

Aiming to mitigate the effects of climate change through our R&D efforts and enhance energy efficiency in our operations and services.



Biodiversity

Efforts to protect biodiversity and promote environmental sustainability.



Education

Educational projects in technology, sports, and sustainability; efforts to bridge the digital divide; and academic collaborations.



Health

Projects in collaboration with national and international institutions and organizations.

411 Schools

430 Teachers

160.000 Students

Rackets Up project, Hitit's CSR project realized in partnership with the Turkish Table Tennis Federation (TTTF), has so far been realized in different provinces in Türkiye and has introduced many children to table tennis in a professional and sustainable manner.

Rackets Up

Provincial

Tournaments

Rackets Up Provincial Tournaments were organized in the 2Q 2024, and tournaments were held in Çorum, Şanlıurfa and Sakarya in the categories of Star Girls - Star Boys and Junior Girls and Junior Boys, and the winners were determined on the basis of categories in each province.

Transportation
Sponsorship

In 2024, the transportation expenses of a national player in international competitions are covered; the national player we supported finished 3rd in the World Table Tennis Berlin Youth Contender competition in this report period.



Corporate Social Responsibility Projects

As a global player, Hitit places utmost importance on its commitments to society and social responsibility





Gender Equality

Mentoring women in technology jobs



Environment

Donations to foundations fighting against droughts



Education

Supporting students through grants and internship opportunities

Health

Supporting the healthcare of children with special needs in Pakistan

411 Schools

430 Teachers

160.000 Students

Rackets Up project, Hitit's CSR project realized in partnership with the Turkish Table Tennis Federation (TTTF), has so far been realized in different provinces in Türkiye and has introduced many children to table tennis in a professional and sustainable manner.

Rackets Up

Provincial

Tournaments

Rackets Up Provincial Tournaments were organized in the 2Q 2024, and tournaments were held in Çorum, Şanlıurfa and Sakarya in the categories of Star Girls - Star Boys and Junior Girls and Junior Boys, and the winners were determined on the basis of categories in each province.

Transportation
Sponsorship

In 2024, the transportation expenses of a national player in international competitions are covered; the national player we supported finished 3rd in the World Table Tennis Berlin Youth Contender competition in this report period.

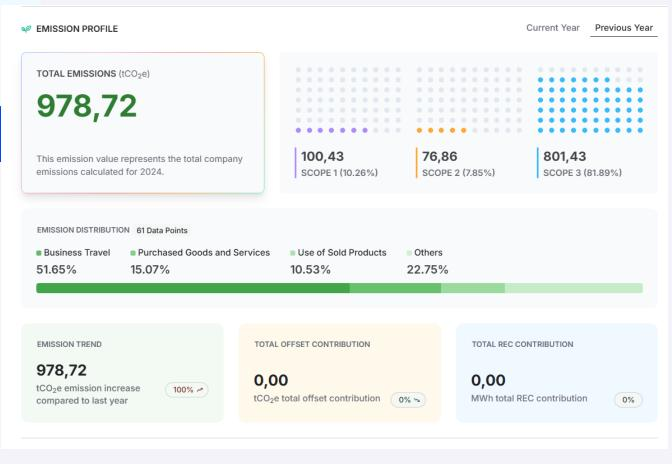


Sustainability Initiatives

We support our Partners and the aviation industry, as well as our own internal processes in adopting ESG principles and best practices.

2024 GHG and Carbon Footprint reports have been published at https://hitit.com/investor-relations/sustainability

2024, HİTİT BİLGİSAYAR HİZMETLERİ A.Ş. GHG Protocol Greenhouse Gas **Inventory Report** This report provides essential information and guidance to support the verification of greenhouse gas inventories. It is compliant with the GHG Protocol standard and is customized by facility, timeframe, scope and subcategories selected. **AUDIT READY REPORT** Scope 1 Scope 2 Scope 3 978.72 tcoze





Appendix

Shareholder Structure Organizational
Structure and
Current Values

The Crane Family

Use of IPO Proceeds

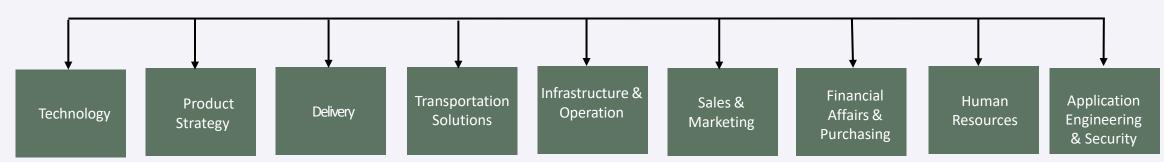
Shareholder Structure

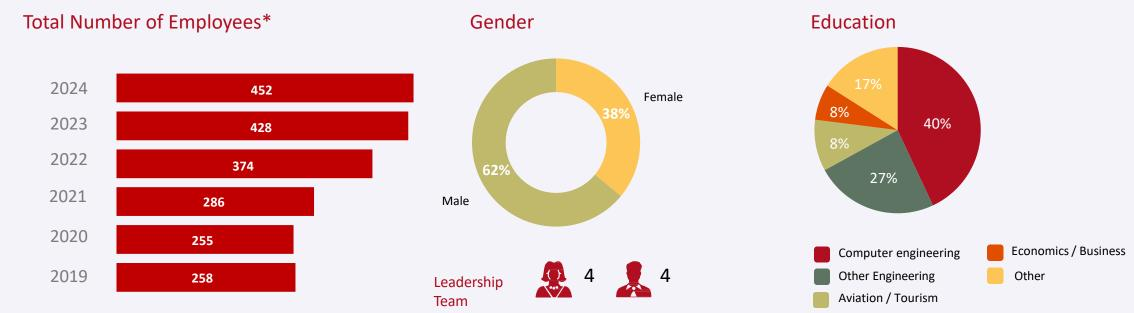
%36,82 %23,19 %26,596 %4,71 %4,34 %4,34 Pegasus Hava Özkan Fatma Nur Dilek Hakan Free Float Taşımacılığı Ovacık Ünlü Dülger Gökman A.Ş.



Organizational Structure and Current Values

General Management






^{*} Total of permanent staff and contracted consultants.



High Employee Seniority and Satisfaction

Seniority and retention of employees above the industry average



According to 2024 LinkedIn data, while the average seniority in the top 10 software companies in Turkey is 2.38 years, this figure is 5 years for Hitit

High Employee Satisfaction and Retention

According to the 2024 WTW data, the turnover rate (employee loss) in IT companies is 9% on average, while the same rate is 7.2% in Hitit.

Experienced Management Staff

The average seniority of mid and senior-level managers reaches 11 years, so the hard-won expertise and corporate memory of Hitit are preserved and transferred.



Crane Solutions

We provide turn-key solutions for every step of the way in air travel.

Passenger Service System

A series of mission-critical systems used by airlines for reservations, ticketing, check-in, internet and mobile sales, departure control, loyalty programs and customer care.

- Reservation & Passenger Service
- Internet Booking Engine
- Mobile Application
- Allotment Manager

- Communication Manager
- Departure Control System
- Weight and Balance

- Baggage Reconcilliation Itinerary
- Loyalty Layer
- Customer Care Layer

Operations Planning

- Schedule Planning
 Operations Control
- Cabin and Cockpit Crew Planning & Operations

Travel Solutions

- Online Travel Agency
- Agent Portal Plus

Merchandising

Airline Travel Merchandising

Cargo

- Reservation & Cargo Services
- Domestic Cargo Services
- Cargo Revenue Accounting

Accounting

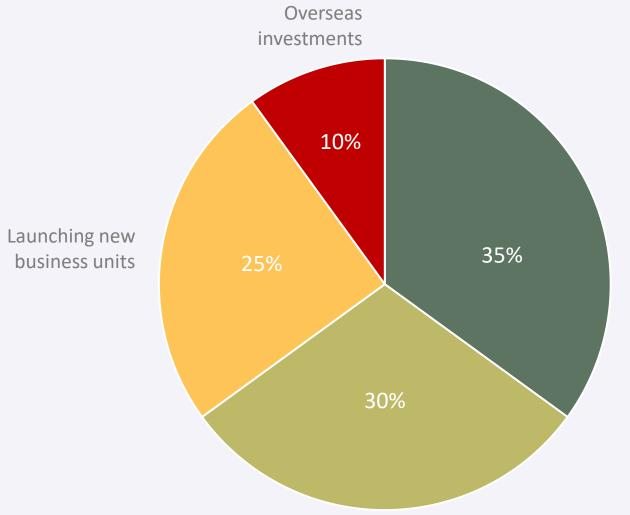
Revenue Accounting

Cost Accounting

Business Performance Index



Use of IPO Proceeds



Development of software & infrastructure of products and solutions suitable for different markets

Infrastructure, development & improvements for the transition to cloud architecture



Reşitpaşa Mah. Katar Cad. No: 4/1 ARI Teknokent 2 İç Kapı No: 601 34469 Maslak, İstanbul, Türkiye